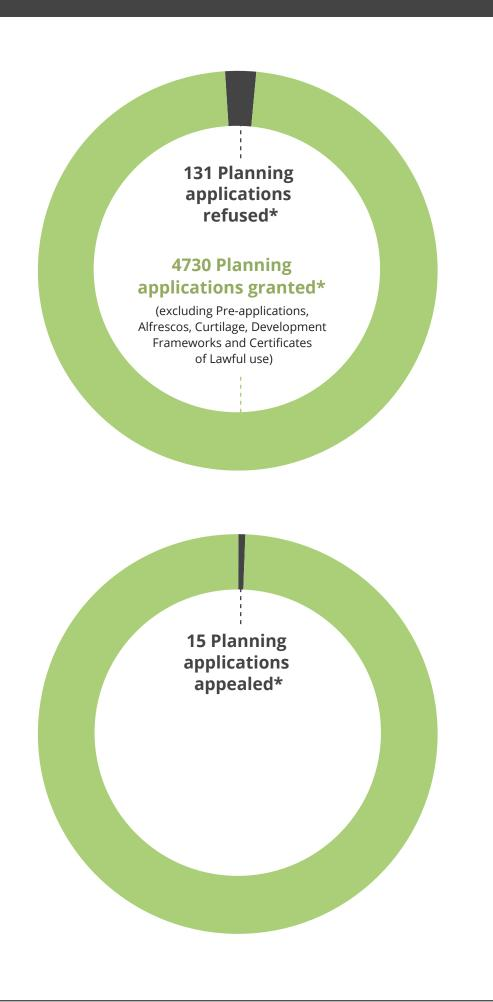
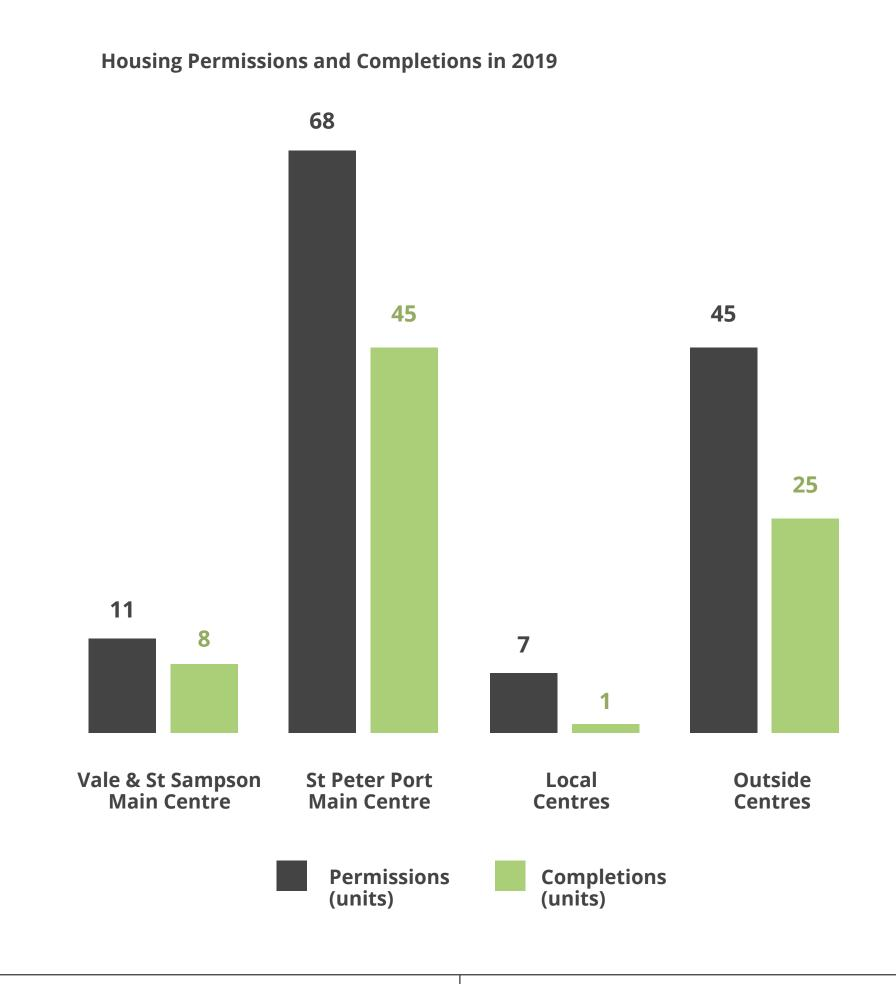
Planning and Building Control Interesting Facts & Figures

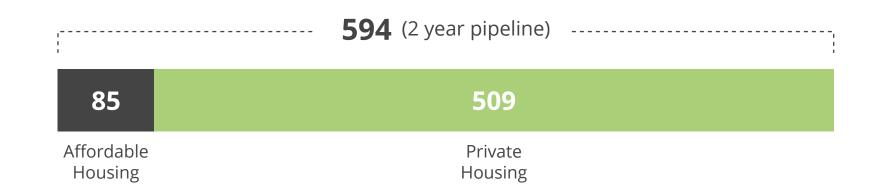






Planning permissions still valid (Housing Pipeline supply)

Total (as at end of Q4 2019)





103 (as at end of Q4 2019)



(as at end of Q4 2019) These are across 97 sites and 22 dwellings were completed in Q4 2019 alone

> Development **Frameworks** published

Development Frameworks approved

Development Frameworks permission granted & development commenced or finished



7 relate to Housing Allocations

6 relate to **Housing Allocations**

Time taken to issue decisions



66% of decisions issued in 8 weeks*



85% of decisions issued in 13 weeks*

Number of permissions for housing developments on greenfield sites in **2019 in Main Centres**



Total in 2019

Number of permissions for housing developments on brownfield sites in **2019 in Main Centres**

Total in 2019

*Since the Island Development Plan was adopted in 2016